## Create the ultimate pergola

### **ROADMAP**

- 1 Determine the location of your pergola. Which pergola is suitable; stand alone, wall 1 or 2?
- 2 Determine the desired size of the pergola. Create a nice shady place where your garden furniture easily fit under. Note: the inner size of the pergola is for this determinative.
- 3 Your pergola's poles are most important. After all, they support the entire construction. Due to the weight, it is important to use poles of the correct thickness. Thicker poles also provide a more robust appearance. We recommend poles of 12x12 cm.
- 4 Need wood advice? Use Douglas wood. First get the right measurements for the desired wood, go to a wood supplier and order the wood. You will find the list with measurements in this folder or download the list from www.platinum.nl.
- 5 Choose the required pergola kits to easily create a corner or wall connection. Use a floor element to fix the uprights to the ground or an extension element to enlarge a pergola. The Platinum pergola kits include mounting materials.
- 6 Choose your desired colour and size of the Coolfit® harmonica shade sail. Note: the shade sail should be 10 cm narrower than the inner size of the desired pergola.
- 7 Want even more shade? Install one or more Coolfit® outdoor roller blinds. Next to the sun protection effect, they also provide privacy and a nice atmosphere.



# Sun or shade?



Easily determine the amount of sun on the terrace with the Coolfit® harmonica shade sail. The shade sail runs over stainless steel cables and can open or close manually. In addition, the Coolfit® harmonica shade sail is supplied including mounting material; pulleys, rods, steel cables, rope and tensioners. Easy to install by using the assembly instructions or video on the website.

W290 x L300 cm

W290 x L400 cm

W290 x L500 cm

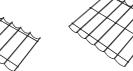
#### SHAPES & SIZES



W200 x L300 cm

W200 x L400 cm

W200 x L500 cm





W370 x L370 cm W370 x L500 cm



5 YEAR WARRANTY ON FABRIC

**HEAVY DUTY** 

STRONG WOVEN HDPE 285 G/M2

UP TO 95% UV PROTECTION

QUALITY

# Cooling shadow and privacy

The Coolfit® roller blinds are ideal in low sun conditions. In addition to the sun protection, the roller blinds also provide an intimate atmosphere. Mounting is possible both on the window frame as well as inside the window frame. The blinds are made from the Coolfit® fabric, which means that they filter up to 95% of harmful UV rays and are wind permeable.

#### **AVAILABLE SIZES**



148 x 240 cm 198 x 240 cm 248 x 240 cm 296 x 240 cm

COOLFIT® OUTDOOR ROLLER BLIND



# HEAVY DUTY QUALITY





BREATHES TO KEEP YOU COOLER



5

# BUILD YOUR OWN WOODEN PERGOLA

with the Platinum pergola kits







SCAN FOR THE ASSEMBLY INSTRUCTION OF THE PERGOLA KITS

www.platinum.nl

MAKE YOUR GARDEN EVEN MORE OUTDOORABLE. WITH A STYLISH WOODEN PERGOLA AND COMFORTABLE SHADES SAILS FROM PLATINUM. YOU GET THE WOOD; WE DELIVER THE MOUNTING MATERIALS. TOGETHER WITH OUR COOLFIT® HARMONICA SHADE SAIL AND/OR OUTDOOR ROLLER BLINDS YOU ENJOY THE SUN IN A SAFE, COMFORTABLE AND OUTDOORABLE WAY. WE HELP YOU WITH A STEP-BY-STEP MANUAL, PRODUCT INFORMATION AND A LIST OF MEASUREMENTS FOR THE WOOD.

#### **BUILD YOUR OWN**

You can use Platinum pergola kits to build your own pergola with any type of wood. The elements are packed per 2, including mounting material, and are made of powder-coated steel in anthracite, RAL colour 7016. The elements can be used for wood thicknesses between 8.5 and 12 cm.











SUPPORT

SUPPORT

#### WHICH TYPE OF **WOOD IS THE BEST?**

Our advice is to use Douglas wood. Douglas is, with good reason, a popular type of wood. This warm-coloured wood ages very quickly and becomes more and more outdoorable over time. It endures countless years of weather and wind and remains resistant to rot, mould, pests and weathering.

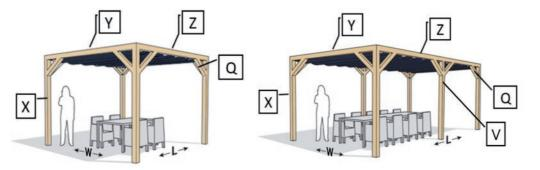


THICKNESS (P)



#### **PERGOLA**

# STAND ALONE



#### MODEL B **MODEL A**

MODEL	PERGOLA W x L (INNER SIZE)	POLE THICKNESS (P)	Х*		V		Υ		Z		Q	
A	210 x 300 cm	8,5 - 12 cm	4x	240 cm			2x	210 cm	2x	300 cm	8x	60 cm
Α	210 x 400 cm	8,5 - 12 cm	4x	240 cm			2x	210 cm	2x	400 cm	8x	60 cm
Α	300 x 300 cm	8,5 - 12 cm	4x	240 cm			2x	300 cm	2x	300 cm	8x	60 cm
A	300 x 400 cm	8,5 - 12 cm	4x	240 cm			2x	300 cm	2x	400 cm	8x	60 cm
Α	380 x 370 cm	8,5 - 12 cm	4x	240 cm			2x	380 cm	2x	370 cm	8x	60 cm
В	210 x 500 cm	8,5 - 12 cm	4x	240 cm	2x	240 cm - P cm	2x	210 cm	4x	250 cm	12x	60 cm
В	300 x 500 cm	8,5 - 12 cm	4x	240 cm	2x	240 cm - P cm	2x	300 cm	4x	250 cm	12x	60 cm
В	380 x 500 cm	8,5 - 12 cm	4x	240 cm	2x	240 cm - P cm	2x	380 cm	4x	250 cm	12x	60 cm

\*In combination with the floor support. Without the pergola floor support 240 + 50 cm (50 cm to dig in).

#### COMPLETE YOUR PERGOLA

- Choose the desired pergola kits.
- The Coolfit® harmonica shade sail is 10 cm narrower than the inner dimension of the pergola.
- The Coolfit® outdoor roller blinds are available in many sizes and colours and can be attached as desired.



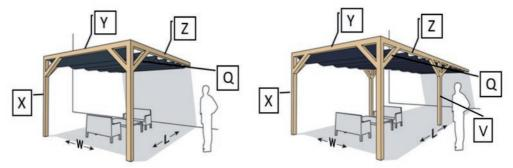








#### **PERGOLA** WALL 1



MODEL D MODEL C

MODEL	PERGOLA W x L (INNER SIZE)	POLE THICKNESS (P)	X*		V		Y		Z		Q	
С	210 x 300 cm	8,5 - 12 cm	2x	240 cm			1x	210 cm	2x	300 cm	4x	60 cm
С	210 x 400 cm	8,5 - 12 cm	2x	240 cm			1x	210 cm	2x	400 cm	4x	60 cm
С	300 x 300 cm	8,5 - 12 cm	2x	240 cm			1x	300 cm	2x	300 cm	4x	60 cm
С	300 x 400 cm	8,5 - 12 cm	2x	240 cm			1x	300 cm	2x	400 cm	4x	60 cm
С	380 x 370 cm	8,5 - 12 cm	2x	240 cm			1x	380 cm	2x	370 cm	4x	60 cm
D	210 x 500 cm	8,5 - 12 cm	2x	240 cm	2x	240 cm - P cm	1x	210 cm	4x	250 cm	8x	60 cm
D	300 x 500 cm	8,5 - 12 cm	2x	240 cm	2x	240 cm - P cm	1x	300 cm	4x	250 cm	8x	60 cm
D	380 x 500 cm	8,5 - 12 cm	2x	240 cm	2x	240 cm - P cm	1x	380 cm	4x	250 cm	8x	60 cm

\*In combination with the floor support. Without the pergola floor support 240 + 50 cm (50 cm to dig in).

#### COMPLETE YOUR PERGOLA

- Choose the desired pergola kits.
- The Coolfit® harmonica shade sail is 10 cm narrower than the inner dimension of the pergola.
- The Coolfit® outdoor roller blinds are available in many sizes and colours and can be attached as desired.

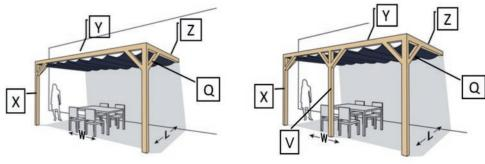








#### **PERGOLA** WALL 2



**MODEL F MODEL E** 

MODEL	PERGOLA W x L (INNER SIZE)	POLE THICKNESS (P)	Х*		V		Υ		Z		Q	
E	210 x 300 cm	8,5 - 12 cm	2x	240 cm			1x	300 cm	2x	210 cm	4x	60 cm
E	210 x 400 cm	8,5 - 12 cm	2x	240 cm			1x	400 cm	2x	210 cm	4x	60 cm
E	300 x 300 cm	8,5 - 12 cm	2x	240 cm			1x	300 cm	2x	300 cm	4x	60 cm
E	300 x 400 cm	8,5 - 12 cm	2x	240 cm			1x	400 cm	2x	300 cm	4x	60 cm
E	380 x 370 cm	8,5 - 12 cm	2x	240 cm			1x	370 cm	2x	380 cm	4x	60 cm
F	210 x 500 cm	8,5 - 12 cm	2x	240 cm	1x	240 cm - P cm	2x	250 cm	2x	210 cm	6x	60 cm
F	300 x 500 cm	8,5 - 12 cm	2x	240 cm	1x	240 cm - P cm	2x	250 cm	2x	300 cm	6x	60 cm
F	380 x 500 cm	8,5 - 12 cm	2x	240 cm	1x	240 cm - P cm	2x	250 cm	2x	380 cm	6x	60 cm

\*In combination with the floor support. Without the pergola floor support 240 + 50 cm (50 cm to dig in).

#### COMPLETE YOUR PERGOLA

- Choose the desired pergola kits.
- The Coolfit® harmonica shade sail is 10 cm narrower than the inner dimension of the pergola.
- The Coolfit® outdoor roller blinds are available in many sizes and colours and can be attached as desired.









